



# The Leading Enterprise Internet of Things Solution

# Wireless 0-5 VDC Voltage Meters

#### **General Description**

The ALTA Wireless Voltage Meter measures the voltage between two electrical points. It can be connected to the power and ground of any voltage source and measure within stated accuracy up to 5 VDC. It can be connected to any kind of variable voltage device, such as a transducer or sensor that outputs voltage. If the device to be measured is passive, the user must supply their own excitation voltage to the device.

- Accurate to ± 3.0% full scale (FS) of voltage range.
- Accurate to ± 0.5% FS with user calibration.
- · Interfaces with any variable voltage device.
- 3 mV Resolution.

## **Principle of Operation**

ALTA Wireless Voltage Meters read the voltage difference between two electrical points and reports back the measured voltage. It is programmed to sleep for a user-given time interval (heartbeat) and then wake up, convert the analog data, mathematically compute the voltage, and transmit the data to the gateway, where it is then logged into a cloud service. The user can configure defined thresholds and have the system alert on threshold breaches.

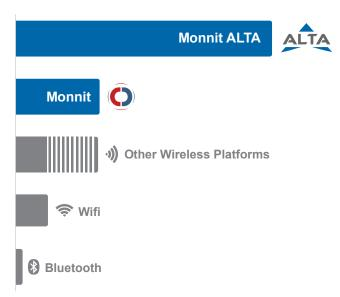
# **Example Applications**

- Battery Health
- Voltage Measurement
- · Transducer Measurement
- Machinery
- Electrical Motors
- And many more...

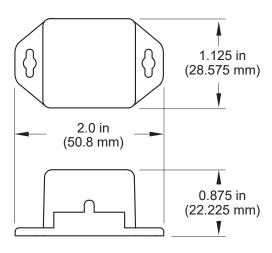
## **Features of Monnit ALTA Sensors**

- Wireless range of 1,000+ feet through 12-14 walls.\*
- · Frequency Hopping Spread Spectrum (FHSS).
- · Improved interference immunity.
- Improved power management for longer battery life.\*\*
  (10+ years on AA batteries)
- Encrypt-RF™ Security (Diffie-Hellman Key Exchange + AES-128 CBC for sensor data messages).
- Onboard data memory / storage (up to 512 readings per sensor).
  - 10 min heartbeats = 3.5 days
  - 2 hour heartbeats = 42 days
- · Over-the-air updates (future proof).
- Free iMonnit basic online wireless sensor monitoring and notification system to configure sensors, view data and set alerts via SMS text and email.
- \* Actual range may vary depending on environment.
- \*\* Battery life is determined by sensor reporting frequency and other variables. Other power options are also available.

# **Wireless Range Comparison**



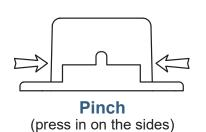


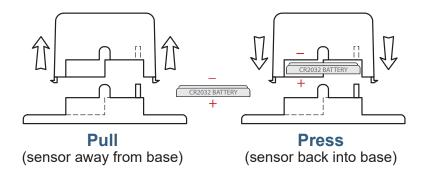


ALTA Commercial Coin Cell Wireless 0-5 VDC Voltage Meter - Technical Specifications		
Supply Voltage	2.0 - 3.8 VDC *	
Current Consumption	0.2 μA (Sleep Mode) 0.7 μA (RTC Sleep) 570 μA (MCU Idle) 2.5 mA (MCU Active) 5.5 mA (Radio RX Mode) 22.6 mA (Radio TX Mode)	
Operating Temperature Range (Board Circuitry and Coin Cell)	-7°C to +60°C ( 20°F to +140°F ) **	
Optimal Battery Temperature Range (Coin Cell)	+10°C to +50°C (+50°F to +122°F)	
Voltage Range	0 – 5 Volts DC***	
Resolution	~3 mV	
Accuracy	+/- 3.0% FS	
User Calibrated Accuracy	+/- 0.5% FS ****	
Open Circuit Voltage	~0.00 Volts	
Max Rated Input	10 Volts	
Lead Wire Length	2 Wires, 1 ft. (12 in.), Red (+), Black (-), 18 AWG (Custom lengths available upon request)	
Integrated Memory	Up to 512 sensor messages	
Wireless Range	1,000+ ft. non-line-of-sight	
Security	Encrypt-RF™ (256-bit key exchange and AES-128 CTR)	
Weight	0.7 Ounces	
Certifications F© Industry Canada	900 MHz product; FCC ID: ZTL- G2SC1 and IC: 9794A-G2SC1.	

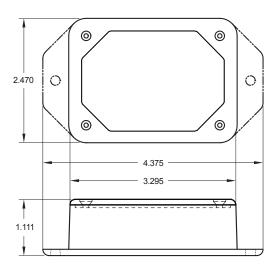
- $^{\star}\,$  Hardware cannot withstand negative voltage. Please take care when connecting a power device.
- \*\* At temperatures above 100°C, it is possible for the board circuitry to lose programmed memory.
- \*\*\* The sensor is capable of measuring above 5 volts but may not meet the specified accuracy above this value.
- \*\*\*\* For best results calibrate at a voltage between 50% and 90% of the voltage range.

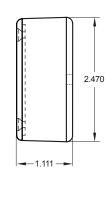
## **PinchPower™ Enclosures**









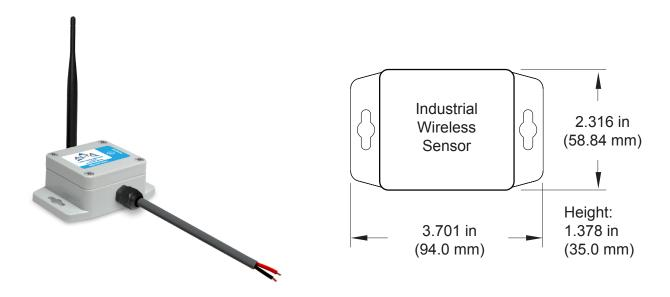


ALTA Commercial AA Wireless 0-5 VDC Voltage Meter - Technical Specifications			
Supply Voltage	2.0 - 3.8 VDC (3.0 - 3.8 VDC Using Power Supply) *		
Current Consumption	0.2 μA (Sleep Mode) 0.7 μA (RTC Sleep) 570 μA (MCU Idle) 2.5 mA (MCU Active) 5.5 mA (Radio RX Mode) 22.6 mA (Radio TX Mode)		
Operating Temperature Range (Board Circuitry and Batteries)	-18°C to 55°C (0°F to 130°F) using alkaline -40°C to 85°C (-40°F to 185°F) using lithium **		
Optimal Battery Temperature Range (AA)	+10°C to +50°C (+50°F to +122°F)		
Voltage Range	0 – 5 Volts DC***		
Resolution	~3 mV		
Accuracy	+/- 3.0% FS		
User Calibrated Accuracy	+/- 0.5% FS ****		
Open Circuit Voltage	~0.00 Volts		
Max Rated Input	10 Volts		
Lead Wire Length	2 Wires, 1 ft. (12 in.), Red (+), Black (-), 18 AWG (Custom lengths available upon request)		
Integrated Memory	Up to 512 sensor messages		
Wireless Range	1,000+ ft. non-line-of-sight		
Security	Encrypt-RF™ (256-bit key exchange and AES-128 CTR)		
Weight	3.7 Ounces		
Certifications FC Industry Canada	900 MHz product; FCC ID: ZTL- G2SC1 and IC: 9794A-G2SC1.		

- \* Hardware cannot withstand negative voltage. Please take care when connecting a power device.
- $^{**}\,$  At temperatures above 100°C, it is possible for the board circuitry to lose programmed memory.
- \*\*\* The sensor is capable of measuring above 5 volts but may not meet the specified accuracy above this value.
- \*\*\*\* For best results calibrate at a voltage between 50% and 90% of the voltage range.

# **Power Options**

The standard version of this sensor is powered by two replaceable 1.5 V AA sized batteries (included with purchase). This sensor is also available with a line power option. The line powered version of this sensor has a barrel power connector allowing it to be powered by a standard 3.0 - 3.6 V power supply. The line powered version also uses two standard 1.5 V AA batteries as backup for un-interupted operation in the event of line power outage. Power options must be selected at time of purchase, as the internal hardware of the sensor must be changed to support the selected power requirements.

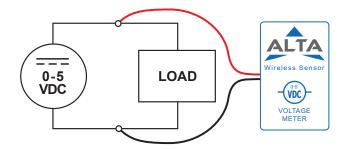


ALTA Industrial Wireless 0-5 VDC Voltage Meter - Technical Specifications			
Supply Voltage		2.0 - 3.8 VDC (3.0 - 3.8 VDC Using Power Supply) *	
Current Consumption		0.2 μA (Sleep Mode) 0.7 μA (RTC Sleep) 570 μA (MCU Idle) 2.5 mA (MCU Active) 5.5 mA (Radio RX Mode) 22.6 mA (Radio TX Mode)	
Operating Temperature Range (Board Circuitry and Battery)		-40°C to +85°C (-40°F to +185°F) **	
Included Battery	Max Temperature Range:	-40° to +85°C (-40° to +185°F)	
	Capacity:	1800 mAh	
Optional Solar Feature	Solar Panel:	5VDC / 30mA (53mm x 30mm)	
	Charging Temperature Range:	0° to 45°C (32° to 113°F)	
	Max Temperature Range:	-20° to 60°C (-4° to 140°F)	
	Included Rechargeable Battery:	600 mAh / >2000 Charge Cycles (80% of initial capacity)	
Voltage Range		0 – 5 Volts DC***	
Resolution		~3 mV	
Accuracy		+/- 3.0% FS	
User Calibrated Accuracy		+/- 0.5% FS ****	
Open Circuit Voltage		~0.00 Volts	
Max Rated Input		10 Volts	
Lead Wire Length		2 Wires, 1 ft. (12 in.), Red (+), Black (-), 18 AWG (Custom lengths available upon request)	
Integrated Memory		Up to 512 sensor messages	
Wireless Range		1,000+ ft. non-line-of-sight	
Security		Encrypt-RF™ (256-bit key exchange and AES-128 CTR)	
Weight		4.7 Ounces	
Enclosure Rating		NEMA 1, 2, 4, 4x, 12 and 13 rated, sealed and weather proof	
UL Rating		UL Listed to UL508-4x specifications (File E194432)	
Certifications	F© Industry Canada	900 MHz product; FCC ID: ZTL- G2SC1 and IC: 9794A-G2SC1.	

- \* Hardware cannot withstand negative voltage. Please take care when connecting a power device.
- \*\* At temperatures above 100°C, it is possible for the board circuitry to lose programmed memory.
- \*\*\* The sensor is capable of measuring above 5 volts but may not meet the specified accuracy above this value.
- \*\*\*\* For best results calibrate at a voltage between 50% and 90% of the voltage range.

#### **Proper Installation:**

If the sensor is not connected to the power source properly, it will appear that the sensor is broken. Please follow this wiring diagram to ensure proper performance and detection.



#### Commercial Grade Sensors:

Monnit commercial grade sensors are designed for applications in ordinary environments (normal room temperature, humidity and atmospheric pressure). Do not use these sensors under the following conditions as these factors can deteriorate the product characteristics and cause failures and burn-out.

- Corrosive gas or deoxidizing gas chlorine gas, hydrogen sulfide gas, ammonia gas, sulfuric acid gas, nitric oxides gas, etc.).
- Volatile or flammable gas.
- · Dusty conditions.
- · Under low or high pressure.
- · Wet or excessively humid locations.
- · Places with salt water, oils chemical liquids or organic solvents.
- · Where there are excessively strong vibrations.
- Other places where similar hazardous conditions exist.

Use these product within the specified temperature range. Higher temperature may cause deterioration of the characteristics or the material quality.

## Industrial Grade Sensors - Type 1, 2, 4, 4X, 12 and 13 NEMA Rated Enclosure:

Monnit's Industrial sensors are enclosed in reliable, weatherproof NEMA rated enclosures. Our NEMA rated enclosures are constructed for both indoor or outdoor use and protect the sensor circuitry against the ingress of solid foreign objects like dust as well as the damaging effects of water (rain, sleet, snow, splashing water, and hose directed water).

- · Safe from falling dirt.
- · Protects against wind blown dust.
- · Protects against rain, sleet, snow, splashing water, and hose directed water
- Increased level of corrosion resistance
- · Will remain undamaged by ice formation on the enclosure



Monnit Corporation 3400 South West Temple South Salt Lake, UT 84115 801-561-5555 www.monnit.com

For more information about our products or to place an order, please contact our sales department at 801-561-5555.

Visit us on the web at www.monnit.com.