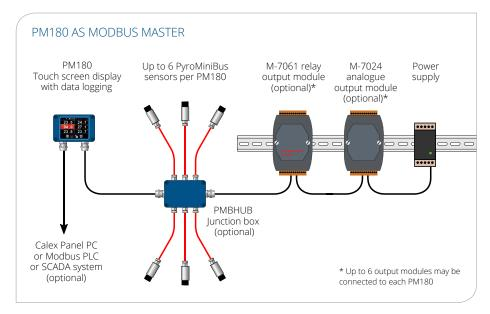
PyroMiniBus

Infrared Temperature Sensors with RS485 Modbus for Multi-Channel Installations



- · Miniature non-contact temperature sensors
- RS485 Modbus communications sensors can be connected directly to third-party Modbus hardware
- Optional Calex touch screen terminal for configuration, display, alarms and data logging
- · Low-cost standalone 6-channel system
- Connect to larger systems using the PM180's separate Modbus Master and Slave interfaces
- Analogue and alarm relay outputs via optional modules
- · Conforms to industrial EMC standards
- Ideal for continuous temperature monitoring at multiple locations e.g. busbar surface temperature in switchgear cabinets



PM180 AS MODBUS SLAVE Up to 6 sensors Up to 6 sensors Up to 6 sensors and 6 output modules and 6 output modules and 6 output modules Calex Panel PC Modbus PLC PM180 PM180 PM180 Other #128 Modbus #1 SCADA devices 23.5 24.7 94.0 27.1 23.8 23.7 23.5 24.7 94.0 27.1 23.8 23.7 RS485

Each PM180 is a slave device on the main network and the master on each network of sensors. Up to 128 PM180 units can be connected to the same Modbus Master. This layout allows hundreds of sensors to be connected in a network.

PyroMiniBus sensors are designed to measure the surface temperature of non-reflective materials in industrial applications, from -20°C to 1000°C.

Sensors have direct RS485 Modbus communications, allowing them to be connected directly to third-party Modbus hardware.

They are sealed to IP65, built from 316 stainless steel, and fully tested to industrial EMC standards.

They can measure food, paper, thick plastics, asphalt, paint, bulk materials and organic materials, as well as most dirty, rusty or oily surfaces.

ROBUST

PyroMiniBus sensors have an operating temperature rating of up to 120°C with no need for cooling.

COMPACT

The sensors measure just 45 mm long (plus cable gland), so they can fit into the smallest of spaces.

CONFIGURABLE

Up to 6 sensors can be connected to the optional PM180 interface module, which provides temperature display, configuration, and high-capacity data logging to a MicroSD Card.

Analogue and relay outputs are available via separate DIN rail mounted modules.

LOW COST

With up to 6 sensors connected to one PM180, the PyroMiniBus is an ideal low-cost non-contact temperature measurement system.

NETWORKABLE

PyroMiniBus sensors and PM180 sub-networks may be connected directly to an RS485 Modbus SCADA system or PLC. It is possible to measure the temperature of hundreds of locations on the same network.

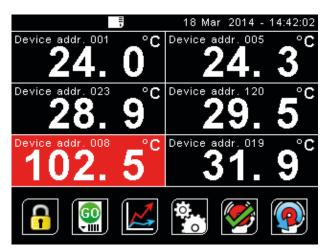




PM180

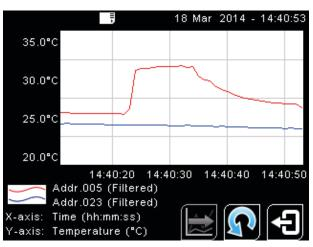
Optional 6-Channel Touch Screen Terminal

- Configure, display and log data and alarm events
- · Connect up to 6 sensors per terminal unit
- · Operates as Modbus Master and Slave
- · High capacity data logging to MicroSD Card
- · Bright touch screen display with backlight
- Analogue and relay outputs via optional ICPDAS modules M-7061 and M-7024
- · 2-channel scrolling temperature chart
- Selectable language: English, Chinese, Japanese



Intuitive touch screen interface

Display and configure all 6 channels individually or simultaneously. The display for each channel turns red in an alarm condition



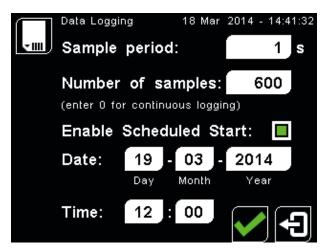
Temperature chart

Display temperature data from two channels in a scrolling graph



Password-protected settings

Configure options for each sensor, and the PM180 itself, via the touch screen interface



Data logging

Schedule a start time, or start and stop logging at the touch of an icon. Temperature data and alarm events may be logged to a MicroSD Card (not supplied)



PYROMINIBUS SENSOR SPECIFICATIONS

General	
Temperature Range	-20°C to 1000°C
Interface	RS485 Modbus RTU
Accuracy	±1% of reading or ±1°C whichever is greater
Repeatability	± 0.5% of reading or ± 0.5°C whichever is greater
Emissivity Setting	0.2 to 1.0
Response Time	125 ms (90% response)
Spectral Range	8 to 14 µm
Supply Voltage	24 V DC (min. 6 V DC / max. 28 V DC)
Supply Current	50 mA max.
Baud Rate	9600 baud *
Format	8 data bits, no parity, 1 stop bit *

* Other configurat	ions available	on request
--------------------	----------------	------------

Configuration	
Configuration Method	Via PM180 touch screen, or directly via RS485 Modbus
Configurable Parameters	Emissivity Setting, Averaging, Reflected Energy Compensation
Mechanical	
Construction	Stainless Steel
Dimensions	18 mm diameter x 45 mm long
Thread Mounting	M16 x 1 mm pitch
Cable Length	1m (can be extended or ordered with longer length)
Weight with Cable	85 g
Environmental	
Environmental Rating	IP65
Ambient Temperature	0°C to 120°C
Relative Humidity	95% max. non-condensing
Comfounditur	

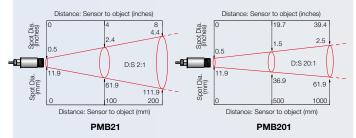
Conformity


See PM180 Specification (right)

Network Size	
Max. No. of Devices	247 sensors per Modbus Master

OPTICS

Diameter of target spot measured versus distance from sensing head (90% energy) $\,$





All models can measure at longer distances than shown, with a larger spot size.

Accuracy is not affected by measurement distance in clean air.

PM180 SPECIFICATIONS



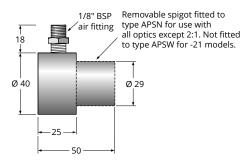
General	
Compatible Sensor Types	All models of PyroMiniBus and PyroBus sensors; -BB and -BRT models of PyroMini and FibreMini sensors. Up to 6 sensors per PM180.
Display	2.83" (72 mm) resistive touch TFT, 320 x 240 pixels, backlit
Supply Voltage	24 V DC (min. 10 V DC / max. 30 V DC)
Maximum Current Draw	100 mA
Configurable Parameters (global)	Temperature units, date and time, data logging, graph channels, alarm logging
Configurable Parameters (per channel)	Signal processing, emissivity setting, reflected energy compensation, alarms, Modbus address
Alarm Configuration	12 alarms (2 per sensor) with adjustable level, individually configurable as HI or LO.
Temperature Units	°C or °F selectable
Temperature Resolution	0.1°
Signal Processing	Averaging with configurable period
Display Sample Period	120 ms per sensor (720 ms in total for 6 sensors)
Data Logging	
Logging Interval	1 to 86,400 seconds (1 day)
MicroSD Card	Max. capacity: 32 GB (not included - stores years of logged data)
Internal Clock Battery	1 x BR 1225 3V (not included)
Variables Logged	Target temperature, sensing head temperature, alarm events
File Format	.csv (can be imported to Excel)
Configurable Parameters	Sample period, number of samples, scheduled start date and time
Mechanical	
Construction	Die Cast Aluminium
Electrical Connections	Removable screw terminals, 28 AWG to 18 AWG
Dimensions	98 (w) x 64 (h) x 36 (d) mm excluding cable glands
Weight	280 g
Environmental	
Environmental Rating	IP65
Ambient Temperature	0°C to 60°C
Relative Humidity	Maximum 95%, non-condensing
Conformity	
RoHS Compliant	Yes
Electromagnetic Compatibility	EN61326-1, EN61326-2-3 (Electrical Equipment for Measurement, Control and Laboratory Use - EMC Requirements - Industrial)
Language	
Languages	Selectable: English, Chinese (Simplified) or Japanese
Network Size	
Max. No. of Devices	6 sensors per PM180 128 PM180 units per Modbus Master

MAJOR DIMENSIONS PM180 98 86 2 x mounting holes (use M4 CSK screws) Modbus Modbus Master 64 36 Removable screw terminals 0 19 - 24 17 AF 48 36 18 **PMBHUB** Junction Box 6 x small cable glands for sensors 11 AF 13-15 2 x large cable glands for network bus 17 AF 0 ΦΦΦΦ Removable screw terminals 19-24 Ш Щ

Mounting Nut PyroMiniBus Sensor (included) Thread M16 x 1 mm Ø 18.6 Ø 18

Air Purge Collar

1000 (standard length)



PMBHUB SPECIFICATIONS

Construction Die Cast Aluminium

Electrical Connections Removable screw terminals, 28 AWG to 18 AWG

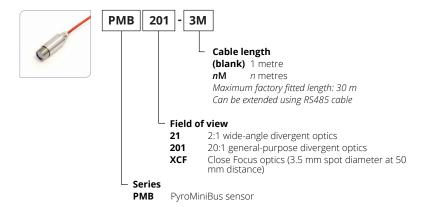
Weight 250 g IP65 **Environmental Rating**

Enclosure Dimensions Same as PM180

Max. Ambient Temperature 80°C

SENSOR MODEL NUMBERS

All dimensions in mm



SENSOR ACCESSORIES

PMBHUB IP65 junction box for 6 sensors FBS / ABS Fixed or Adjustable mounting bracket

Fixed or Adjustable mounting bracket with continuous laser sighting **DLSBFS / DLSBAS**

LSTS Removable laser sighting tool

PMBSC RS485 network cable (connects PM180 to PMBHUB)

CALCERTA Calibration certificate Panel Mounting Kit for PM180 **PMK**

PWS / SIWS Protective plastic/silicon window in stainless steel holder

PM180 ACCESSORIES

MSD MicroSD Card for PM180 data logging 12-channel ICP DAS Modbus relay output M-7061

4-channel ICP DAS Modbus voltage or current analogue output module M-7024











